Teacher's Guide







Consumers may use credit frequently, but many struggle to manage it wisely. To optimize credit and make sound financial decisions, students need to: understand their credit; assess their credit scores; and manage their budget.

For related links and resources on this lesson, visit: practicalmoneyskills.com/teens/7

overview

In today's world, credit is integrated into everyday life. From renting a car to reserving an airline ticket or hotel room, credit cards have become a necessary convenience. However, using credit wisely is critical to building a solid credit history and maintaining fiscal fitness. While most students have a general idea about the advantages and disadvantages of credit, this lesson provides an opportunity to discuss these issues in more detail.

Young people and others commonly wonder how to establish credit. In this chapter, students will learn about the creditworthiness factors of character, capital, and capacity in order to help them gain an understanding of how to start and maintain a credit record.

This chapter will also introduce students to different types of credit: single-payment credit, installment credit, and revolving credit. Finally, this section will educate students about how much credit might be appropriate for their situation.

goals

Provide an awareness and understanding of what credit is and the rights and responsibilities of using credit.

lesson objectives

- Understand some of the reasons for getting credit
- Understand some of the advantages and disadvantages of using credit
- Understand why banks issue credit
- List and understand some of your rights and responsibilities as a consumer
- Understand creditworthiness
- List some of the reasons for establishing a credit history and understand how a credit history is built
- List and understand the three principal types of consumer credit
- Determine a safe debt load



presentation slides

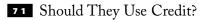
- **7-A** advantages and disadvantages of using credit
- **7-B** the three Cs
- **7-C** your responsibilities
- **7-D** your rights
- **7-E** building a credit history
- **7-F** a credit report

7- G manner of payment codes

7-H types and sources of credit

7-I how much can you afford (the 20-10 rule)

student activities



- 7-2 Test Your Credit Knowledge
 - Distribute the test and give students approximately 15 minutes to complete it. When they are finished, discuss their answers. Reinforce facts and concepts of credit.

7-3 How Much Can They Safely Carry?

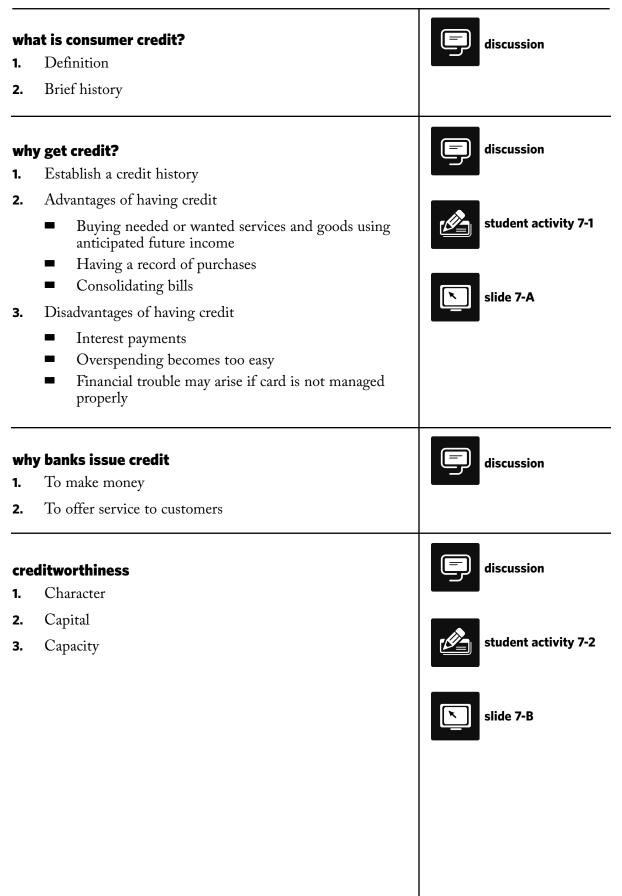
- Students plan and calculate safe debt loads for other consumers.
- Distribute the exercise, giving students about 20 minutes to complete it. When they
 are finished, discuss the answers, writing their calculations on the board.

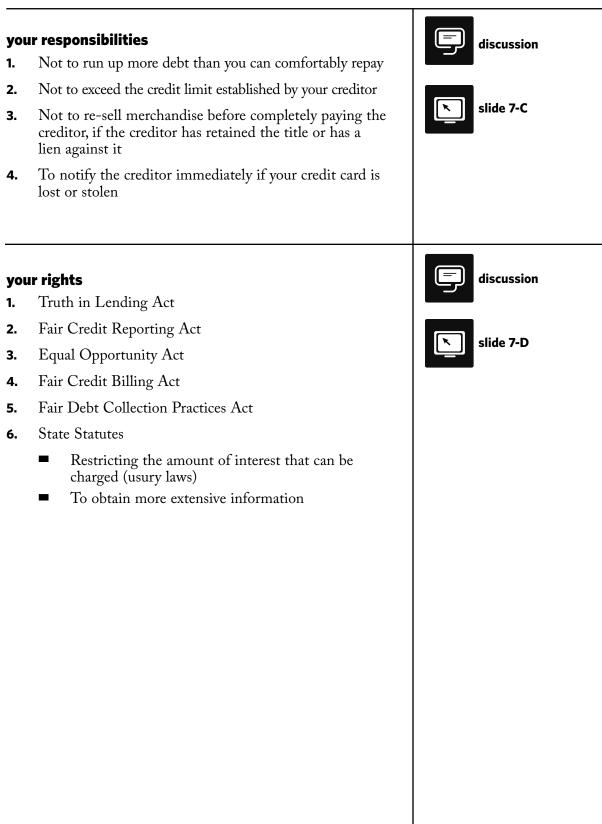
74 Lesson Seven Quiz

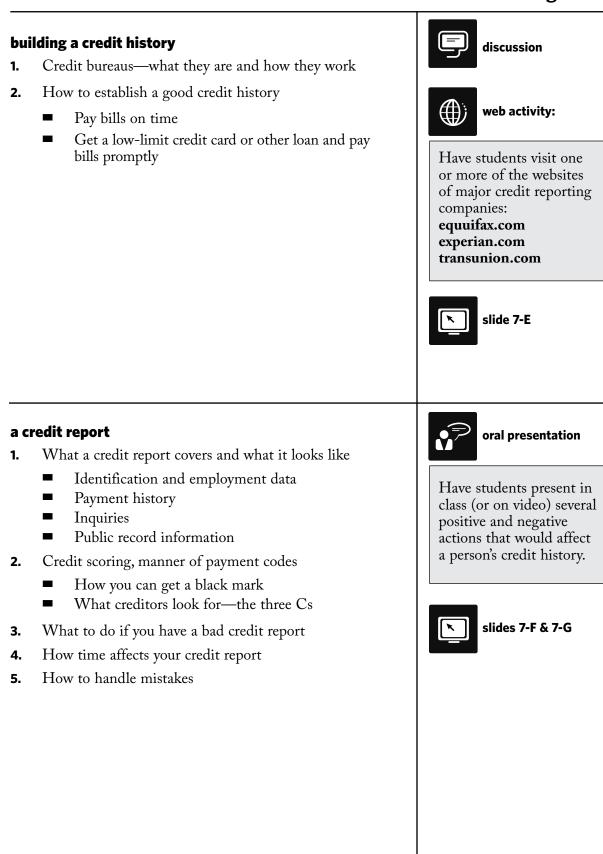
For more information, please refer to the Appendix.

	14-18	19-25	26-↑ ₩
activity	teenagers (14 18)	young adults (19 25)	adults (26+)
Student Activity 7-1	•	•	
Web Activity	•	•	•
Oral Presentation	•	•	
Student Activity 7-2	•	•	•
Student Activity 7-3		•	•
Lesson Seven Quiz 7-4	•	•	•

Learning activities appropriate to varied target audiences for lesson seven







typ	es of credit	discussion
1.	Noninstallment credit	
	 Regular 30-day charge accounts Travel and entertainment cards How to use and best time to use (paid off every month) 	slide 7-H
2.	Regular installment credit	
	Car loanHow to use and best time to use	
3.	Revolving credit	
	 Department store cards Bank cards How to use and best time to use 	
tes	t your credit knowledge	student activity 7-2
1.	Multiple choice, fill-in-the-blank, and matching test	
hov	w much can you afford?	discussion
1.	The 20-10 rule	
	 What it means 	
	 Examples 	student activity 7-3
2.	Exercises	
		slide 7-1
les	son seven quiz	quiz 7-4



directions

For each of the following situations, circle **YES**, **NO**, or **DEPENDS** to indicate your opinion on whether these people should use credit. Also, give reasons for your response.

1: Marge, age 18, plans to buy a car o	<i>Answers may vary</i> n credit so that she is ab	le to drive to school.
YES	NO	DEPENDS
2: Fran and Bud recently took out a l	oan for a new roof. NO	DEPENDS
3: Edgar, age 20, recently used his cre YES	edit card to pay for textb NO	ooks for his new semester of classes. DEPENDS
4: Marcia, age 28, charges all her groo YES	ceries on her credit card.	DEPENDS
5: Sandy and Carla, age 24 and 27, an summers. Carla will be the main si YES		



The following questions are designed to help you remember the credit information just covered in class.

directions

In the spaces provided, answer each of the following questions about credit:

List five things you can do to build a credit history.

- **1.** *Establish a steady work record.*
- **2.** Pay all bills promptly.
- **3.** Open a checking account and don't bounce checks.
- 4. Open a savings account and make regular monthly deposits.
- **5.** Apply for a small loan using your savings account for collateral and then pay it back as agreed.
- **6.** Get a co-signer for a loan and pay back the loan as agreed.

When a prospective creditor evaluates a credit application, they look for the three Cs: Character, Capital, and Capacity. For each of the following statements, write the letter that corresponds to each statement's specific characteristic.

a) Character	b) Capital	c) Capacity
--------------	------------	-------------

- **7.** $\frac{b}{2}$ Do you have a savings account?
- **8.** <u>*a*</u> Have you used credit before?
- 9. <u>a</u> How long have you lived at your present address?
- **10.** $_^{c}$ Do you have a steady job?
- **11.** <u>*a*</u> Do you pay your bills on time?
- **12.** <u>*c*</u> What are your current debts and your current living expenses?

List four things you can do to build a credit history.

Any of these answers are correct:

- Establish a steady work record.
- Pay all bills promptly.
- Open a checking account and don't bounce checks.
- Open a savings account and make regular deposits.
- Apply for a local store credit card and make regular monthly payments.
- Apply for a small loan using your savings account as collateral.
- Get a co-signer on a loan and pay back the loan as agreed.

c) Revolving credit

In the space provided, write the letter of the type of credit each statement represents.

b Monthly payment on a car loan

a) Single payment credit

13.

b) Installment credit

14.	<u><i>a</i></u> Monthly telephone bill
15.	Monthly heating bill
16.	<u><i>c</i></u> Using a credit card to buy a new jacket from a department store and then paying the charge off over several months
17.	<i>a</i> Using a major credit card to buy a pair of shoes and then paying the total amount of the credit card balance within a month
	each of the following statements, write a T in the space provided if the statement is true, and the space provided if the statement is false.
18.	<u>f</u> It is legal for a creditor to deny an applicant credit based on marital status or age.
19.	<u>f</u> If you are denied credit, the creditor is not legally obligated to explain why.
20.	<u>t</u> When creditors evaluate your income, they can't legally refuse to consider income from public assistance in the same manner as other income.
21.	<u>t</u> If you are refused credit because of a credit report, upon request from you, the lender must give you the name and address of the credit bureau that issued the report.
22.	<u>f</u> Your credit report is available to anyone, regardless of the reason.
	\underline{f} A debt collector has the right to contact you at any time of day or night.

- 24. To be within a safe debt load, your total credit should not exceed 20% of your net pay after subtracting rent.
- 25. What should you do if you find there is inaccurate information on your credit report? Contact the credit bureau. Under the Fair Credit Reporting Act, the credit bureau must investigate your report.
- **26.** Generally, how long can a consumer reporting agency report unfavorable information? 7 years
- **27.** How long can bankruptcy information be reported by a consumer reporting agency? Up to 10 years

true, and



Most people can afford a certain amount of credit and stay within a safe budget. This amount is called a "safe debt load." The following exercises will give you practice determining safe debt loads based on various incomes and fixed expenses.

directions

Read each of the following scenarios and determine the largest amount of debt each person can safely carry. Write your answers in the blanks provided. Use the space below each question to show how you arrived at each answer.

1. David has a monthly net income of \$1,360. His fixed monthly expenses consist of a rent payment of \$450. He is paying off a student loan of \$116 per month.

David would like to buy a new television set using a credit card. What is the largest monthly payment David can afford for the television set so that his credit card payments and student loan keep him within a safe debt load of 20%?

\$20.00

\$1,360 x 10% = \$136 \$136 - \$116 = \$20

2. Marsha and Michael have a combined monthly net income of \$3,500. Their fixed monthly expenses consist of \$675 for rent. They also have an outstanding student loan balance of \$6,000 and a balance of \$1,000 for the stereo they bought last month.

How much more debt can they take on and still be within a safe debt load?

\$1,400.00

\$3,500 x 12 = \$42,000 \$42,000 x 20% = \$8,400 \$8,400 - \$6,000 - \$1,000 = \$1,400

3. Juanita has a monthly net income of \$2,500. Her fixed monthly expenses consist of \$500 for rent. She also pays a car insurance premium of \$68 and a car payment of \$167. Are these payments within Juanita's safe debt load?

Yes

\$2,500 x 10% = \$250 \$250 - \$167 - \$68 = \$15



true-false

- 1. A disadvantage of using credit is impulse buying.
- \underline{t} Capital refers to a person's assets. 2.
- <u>*t*</u> A steady employment record helps a person's credit history. 3.
- f Installment credit usually allows a person to make additional purchases on an account. 4.
- Using the 20-10 rule, a person making \$40,000 a year after taxes should have no more than \$8,000 of outstanding debt. 5.

multiple choice

- **6.** \underline{C} A common advantage of using credit is:
 - **A.** less impulse buying
 - **B.** lower cost for items purchased
 - **C.** ability to obtain needed items now
 - **D.** lower chance of overspending
- **7.** \underline{D} A person's regular income is referred to as:
 - **A.** character
 - **B.** capital
 - **C.** collateral
 - **D.** capacity
- **8.** _ *A* To build a credit history, a person could:
 - **A.** establish a steady employment record
 - **B.** file his or her federal income taxes on time

- **C.** use an ATM several times a month
- **D.** request to view her or his credit file
- **9.** \underline{B} Utility companies and medical service organizations commonly offer credit.
 - **A.** revolving
 - **B.** single-payment
 - **C.** installment
 - **D.** retail
- **10.** \underline{A} Using the 20-10 rule, a person earning \$1,500 a month should not have monthly credit payments that exceed:
- **A.** \$300 **B.** \$150 **C.** \$20 **D.** \$30

case application

Ana Gonzalez is considering a loan to finance her college education. She currently owes money on several charge accounts and credit cards. What actions would you recommend? While this is a valid reason for using credit, Ana might consider paying off some of her other debts before taking on this new loan. She might delay starting school full time until she has paid off her other accounts.